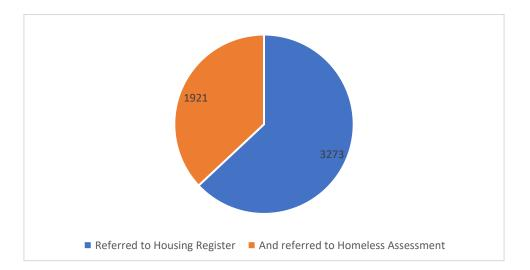
APPENDIX 1: HOUSING REGISTER DATA

Housing Applications made to Flintshire Council January 2024 to December 2024.

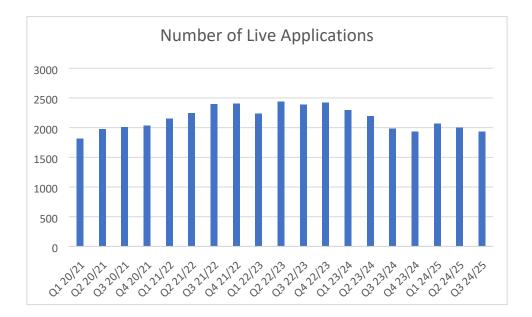
Housing Application Triage Data April 24- Dec 2024			
Total Requests for Triage	3326		
Triages Completed	3273		
Referred to Housing Register			
And referred to Homeless Assessment			



NOTE: This table shows the total number of enquiries for the current financial year (quarter 1 – quarter 3) where residents have applied for housing help and their triage has been completed. Once a triage assessment is completed applicants will either be referred to the Register Team for only a housing application; or they are referred to homeless team as a risk of homelessness has been identified during triage assessment.

Numbers on Common Housing Register

Deried	Number of Live
Period	Applications
Q1 20/21	1816
Q2 20/21	1973
Q3 20/21	2009
Q4 20/21	2030
Q1 21/22	2148
Q2 21/22	2243
Q3 21/22	2392
Q4 21/22	2401
Q1 22/23	2238
Q2 22/23	2438
Q3 22/23	2387
Q4 22/23	2424
Q1 23/24	2297
Q2 23/24	2197
Q3 23/24	1983
Q4 23/24	1935
Q1 24/25	2067
Q2 24/25	2000
Q3 24/25	1935



Property Requirements – Live applications as of December 2024

FCC - Applications by Property Type				
Туре	Beds	Applicants		
Bedsit	1	398		
	1	315		
	2	186		
Bungalow	3	54		
	4	41		
	5	6		
	1	709		
	2	233		
Flat	3	32		
	4	9		
	5	3		
	1	172		
	2	434		
	3	144		
House	4	107		
	5	24		
	6	1		
	7	1		
	1	454		
	2	178		
Maisonette	3	21		
	4	5		
	5	3		
Mini Group Bungalow	1	520		

	2	58
	3	7
	4	4
	1	298
Mini Group Flat	2	21
	3	5
	4	1
Sheltered Bedsit	1	42
	1	458
Sheltered Bungalow	2	49
g	3	6
	4	3
	1	240
Sheltered Flat	2	15
	3	4
	4	1

NOTE: Applicants have needs-based eligibility for property sizes based on their household size, but choice of property type is down to applicants choice and eligibility on age criteria for mini group (50yrs+) and sheltered (55yrs+).

	Awaiting Info	Change of Circs	Duplicate Apps	No Reasonable Preference	Failed Review Response	Reasonable Offers Refused	Rehoused via SARTH	Other
Jan	97	18	22	35	16	4	44	13
Feb	52	20	18	27	71	5	45	14
Mar	33	25	9	22	90	8	64	10
Apr	57	16	14	10	61	1	42	14
May	57	9	11	21	7	8	44	16
June	9	9	22	27	51	4	56	15
July	56	9	18	22	11	4	62	9
Aug	160	9	11	28	53	5	59	16
Sep	31	9	24	25	11	5	55	15
Oct	108	18	19	17	43	6	58	14
Nov	68	16	28	33	24	5	59	11
Dec	70	10	9	17	69	1	35	8
TOTAL	798	168	205	284	507	56	623	155

Applications Cancelled between January 2024 and December 2024

* Includes those applicants where application is cancelled following initial suspension to verify the applicants' circumstances and failed to provide proof of housing need, bank statements, ID etc.

** Includes change of circumstances and no longer needs rehousing, gone into residential home, mutual exchange, privately renting a property, purchased a property and rehoused by other Housing Provider (not SARTH)

*** Includes applicant request, common travel area, excluded from the register, letter returned via royal mail and subject to immigration

Breakdown of All Applicants "lead housing need" as of December 2024

Housing Need	FCC
Condition of Property	2
Financial	97
Homeless	521
Lack of Facilities	2
Management Move	1
Medical	325
Move On	13
Overcrowding	232
Sharing Facilities	379
Ukraine Application	4
Under occupation	98
Welfare	247
Total	1921

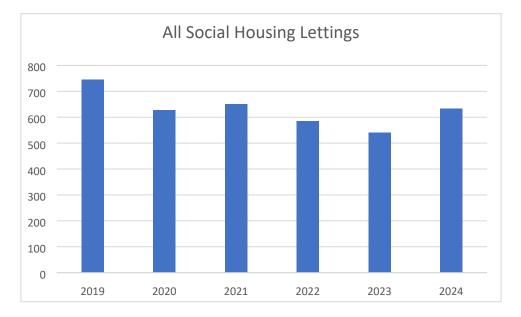
Note: Applicants may have several qualifying housing needs, but the system records the applicants lead need at the point of application.

Applications Summary by Choice Area (table shows the top 5 areas choices) as at December 2024.

Area	Applicants
Mold & Mynydd Issa	749
Flint	668
Buckley	666
Connahs Quay	653
Shotton	598

NOTE: Applicants can choose a wide range of areas. There are 59 areas for allocations across Flintshire. Those applicants who have wider area choices tend to be rehoused quicker. All applicants are encouraged to push the boundaries for their property search areas as part of their housing options advice.

Social Housing Lettings Data for the period 2019 - 2024



Period	All Social Housing Lettings
2019	745
2020	628
2021	650
2022	586
2023	540
2024	633

Allocations by Landlord and Category of Offer (Flintshire Register)

By Landlord	Category Offer Code	Number	Percentage	
Adra	SARTH Banding Offer	2	0.32%	
	SARTH Homeless Direct Let	2	0.32%	
	Total	4	0.63%	
Clwyd Alyn Housing	SARTH Banding Offer	54	8.53%	
Association	SARTH Management Offer	9	1.42%	
	SARTH Homeless Direct Let	11	1.74%	
	Total	74	11.69%	
Flintshire CC	SARTH Banding Offer	333	52.61%	
	SARTH Management Offer	45	7.11%	
	SARTH Homeless Direct Let	109	17.22%	
	SARTH Hard to Let Property (Direct Let)	1	0.16%	
	Total	488	77.09%	
Grwp Cynefin Housing	SARTH Banding Offer	2	0.32%	
Association	SARTH Homeless Direct Let	3	0.47%	
	Total	5	0.79%	
Wales and West Housing	SARTH Banding Offer	42	6.64%	
Association	SARTH Management Offer	15	2.37%	
	SARTH Homeless Direct Let	5	0.79%	
	Total	62	9.79%	
Total		633		

Tenancies Started Between 01/01/2024 and 30/12/2024.